



Weekly report on the epidemiology of COVID-19 in Ireland

Week 33, 2023

- The epidemiological weeks in this report, run from Sunday to Saturday. Please refer to the HPSC website for a complete list of epidemiological weeks with start and end dates for 2020-2023.
- Data for this report are based on cases notified on the Computerised Infectious Disease Reporting (CIDR) up to midnight 19/08/2023. Data were extracted from CIDR system on 22/08/2023. Data are provisional and subject to ongoing review, validation and update. As a result, figures in this report may differ from previously published figures.
- Data should be interpreted in the context of the current testing policy. Testing policies can affect
 the number and age distribution of confirmed cases notified on CIDR. Information on the current
 testing policy in Ireland can be found here

Key points

Notified confirmed cases

- In week 33 (between August 13 and August 19 2023) there were 970 new confirmed COVID-19 cases reported on CIDR. This is an increase of 32.5% compared to week 32 when there were 732 confirmed COVID-19 cases notified.
- The highest number of new confirmed COVID-19 cases in week 33 was in the age group of 75-84 years with 23% of notified cases in week 33.

Laboratory data of SARS-CoV-2 PCR tests

• In week 33, a total of 4,507 SARS-CoV-2 tests were performed, of which 831 (18.4%) were positive. This is a decrease compared to the previous week, 32, when 18.6% were positive.

Deaths

• Since the start of the pandemic 9,161 COVID-19 deaths among notified COVID-19 cases have been reported on CIDR. Of these, 4 had a date of death in week 33.

Summary characteristics of COVID-19 cases notified in Ireland during week 33, 2023 and 2023 to date

	Week 33, 2023		Total 2023	
	Number	Percentage	Number	Percentage
Total number of confirmed cases	970		23,708	
Incidence rate of confirmed cases per 100,000 population	20.4		497.9	
Severe cases				
Number of cases hospitalised	439*	45.26	9,424*	39.75
Number of cases admitted to ICU	1*	0.10	100*	0.42
Number of deaths among confirmed cases	2*	0.21	507*	2.14

^{*} The number of cases hospitalised, cases admitted to ICU and deaths described in the above table relate only to COVID-19 cases who were notified during this reporting period, and where the outcome is known at the time of reporting. It does not reflect all hospitalisations, ICU admissions and deaths related to COVID-19 which occurred during the period covered by the report. It also does not reflect the final number of cases hospitalised, admitted to ICU or deaths for these cases notified during this period as the outcome may not yet have occurred, or is yet to be notified

Confirmed cases of COVID-19

Since the start of 2023, a total of 23,708 confirmed COVID-19 cases have been notified on CIDR. In the past week, week 33 2023, 970 confirmed COVID-19 cases were reported on CIDR. This is an increase of 32.5% compared to week 32 when 732 confirmed COVID-19 cases were notified. Figure 1 shows the epidemiological curve of COVID-19 cases notified in Ireland for the last one year to week 33 2023. Data since the start of the pandemic is available on the Epidemiology of COVID-19 in Ireland infohub.

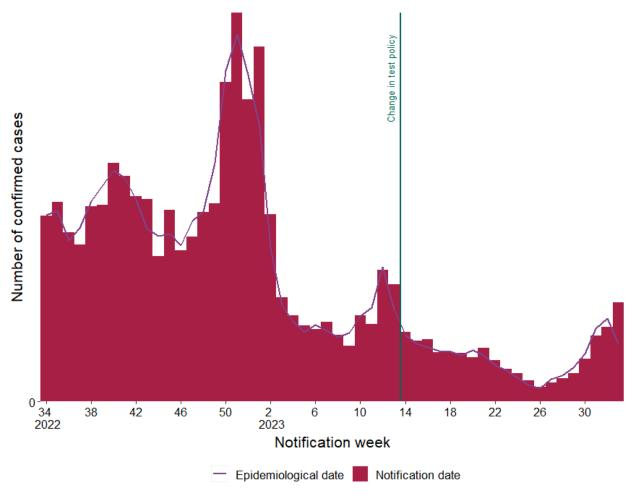


Figure 1a: Number of confirmed COVID-19 cases by notification week and epidemiological date in Ireland between week 34, 2022 and week 33, 2023. The red bars represent the number of confirmed cases by notification date. The purple line represents the number of cases by epidemiological date. The dark blue horizontal lines indicate a change in test policy¹

¹ Since 28/02/2022 (week 9, 2022), PCR testing was only needed for symptomatic people in the community within certain risk groups: those who have not had booster vaccination and are aged 55 years and older; those with a high-risk medical conditions; those who are immunocompromised; those who live in the same household as a person who is immunocompromised; those who provide care or support for person they know to be immunocompromised; those who are pregnant; Healthcare Workers.

² Since 30/03/2023 (week 13, 2023), community test centres closed and PCR testing was only performed based on clinical assessment.

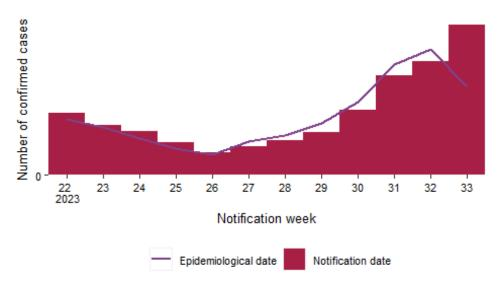
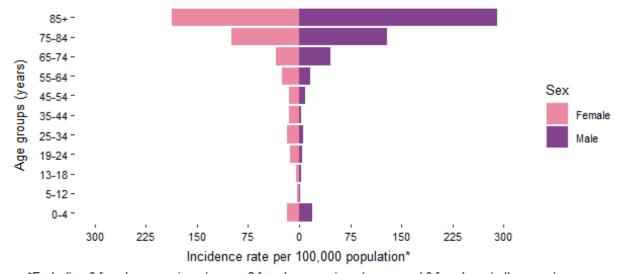


Figure 1b: Number of confirmed COVID-19 cases by notification week and epidemiological date in Ireland in the last 12 weeks. The red bars represent the number of confirmed cases by notification date. The purple line represents the number of cases by epidemiological date.

Confirmed COVID-19 cases by age and sex

Summary characteristics by age and sex of COVID-19 cases notified in Ireland during week 33, 2023 and 2023 to date

	Week	Week 33, 2023		Total 2023	
	Number	Percentage	Number	Percentage	
Gender					
Males	422	43.5	10,016	42.2	
Females	546	56.3	13,685	57.7	
M:F ratio	0.77		0.73		
Age (years)					
Mean age	59		57		
Median age	67		59		
Age range	0 - 99		0 - 103		
Age groups (years)					
0-4	63	6.5	874	3.7	
5-12	14	1.4	242	1.0	
13-18	13	1.3	315	1.3	
19-24	28	2.9	821	3.5	
25-34	81	8.4	2,479	10.5	
35-44	67	6.9	3,027	12.8	
45-54	77	7.9	2,857	12.1	
55-64	103	10.6	2,787	11.8	
65-74	151	15.6	3,071	13.0	
75-84	223	23.0	4,153	17.5	
85+	150	15.5	3,079	13.0	
Unknown	NA	0.0	3	0.0	



*Excluding 0 for whom age is unknown, 2 for whom sex is unknown and 0 for whom both are unknown
Figure 2: Age and sex specific incidence rates of confirmed COVID-19 cases per 100,000 population for current week

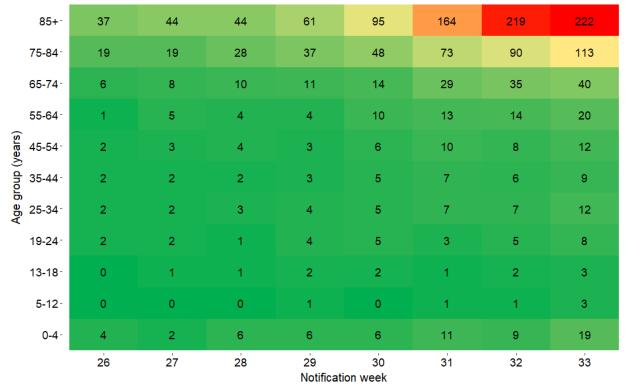


Figure 3: Heat map of weekly age-specific incidence rates of confirmed COVID-19 cases per 100,000 population in Ireland for the last 8 weeks

33, 2023

Cases and incidence by county

Characteristics of confirmed COVID-19 cases by county and descending incidence rate per 100,000 notified in Ireland, during week 33, 2023*

County	Number of cases	Percent	Incidence rate per 100,000
Donegal	80	8.2	50.3
Waterford	53	5.5	45.6
Limerick	82	8.5	42.1
Cavan	31	3.2	40.7
Kerry	42	4.3	28.4
Kilkenny	28	2.9	28.2
Westmeath	24	2.5	27.0
Mayo	32	3.3	24.5
Clare	29	3.0	24.4
Monaghan	15	1.5	24.4
Louth	31	3.2	24.1
Tipperary	38	3.9	23.8
Galway	56	5.8	21.7
Offaly	16	1.6	20.5
Laois	16	1.6	18.9
Sligo	12	1.2	18.3
Carlow	10	1.0	17.6
Wexford	26	2.7	17.4
Dublin	210	21.6	15.6
Meath	30	3.1	15.4
Kildare	31	3.2	13.9
Roscommon	8	0.8	12.4
Wicklow	14	1.4	9.8
Cork	51	5.3	9.4
Leitrim	3	0.3	9.4
Longford	2	0.2	4.9

^{*} County data may not be accurately reflected in the most recent week due to ongoing data validations

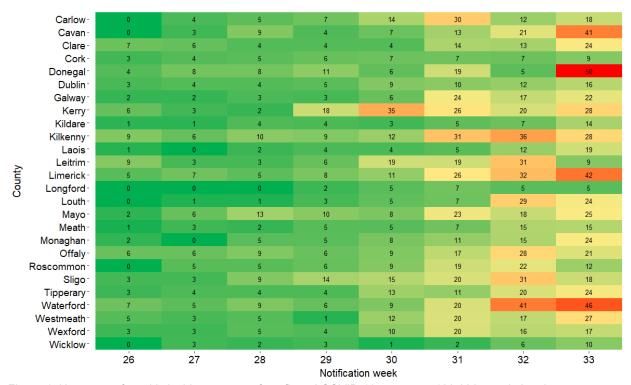


Figure 4: Heat map of weekly incidence rates of confirmed COVID-19 cases per 100,000 population, by county, notified in Ireland for the last 8 weeks

Hospitalisations

A total of 439 hospitalised confirmed COVID-19 cases were recorded in the latest epidemiological week, week 33 2023.

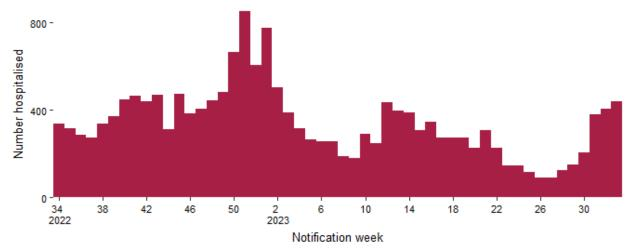


Figure 5: Hospitalisations among confirmed COVID-19 cases notified on CIDR in Ireland between week 34, 2022 and week 33, 2023

Number of COVID-19 cases and hospital admissions by age group in Ireland for week^[Hospitalisations may be underestimated for recent weeks as the outcome may not yet have occurred or may not yet have been reported to CIDR] 33, 2023 based on week of notification^[Data are based on the date the case was notified on CIDR, and not the date of hospital admission]

Week 33, 2023			Total 2023			
	Total cases	Hospitalised cases		Total cases	Hospitalised cases	
Age group	Number of cases	Number of cases	Percentage	Number of cases	Number of cases	Percentage
0-4	63	39	61.9	874	491	56.2
5-12	14	11	78.6	242	94	38.8
13-18	13	3	23.1	315	83	26.3
19-24	28	7	25.0	821	149	18.1
25-34	81	18	22.2	2,479	387	15.6
35-44	67	19	28.4	3,027	457	15.1
45-54	77	18	23.4	2,857	537	18.8
55-64	103	42	40.8	2,787	901	32.3
65-74	151	72	47.7	3,071	1,784	58.1
75-84	223	121	54.3	4,153	2,693	64.8
85+	150	89	59.3	3,079	1,847	60.0
Unknown	0	0	0.0	3	1	33.3

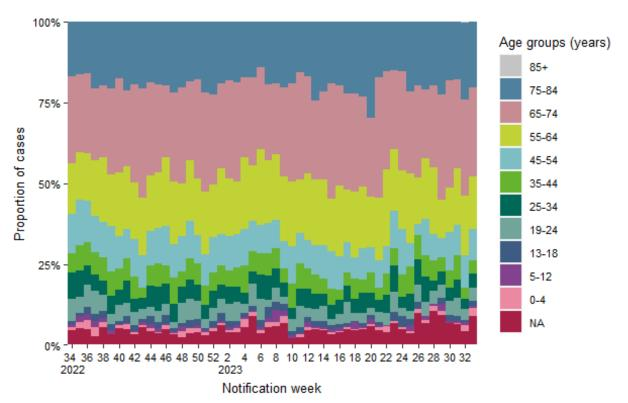


Figure 6: Age distribution of hospitalised confirmed COVID-19 cases notified on CIDR in Ireland between week 34, 2022 and week 33, 2023

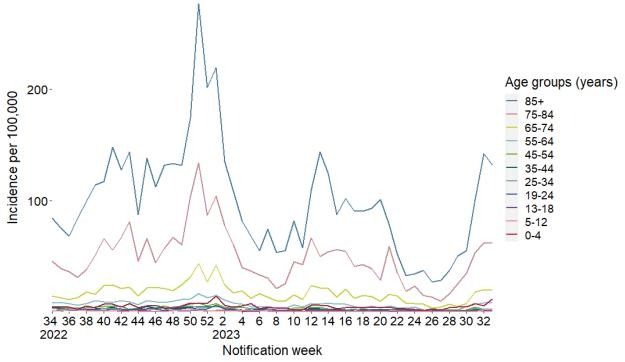


Figure 7: Incidence rate by age group of hospitalisations among confirmed COVID-19 cases on CIDR in Ireland between week 34, 2022 and week 33, 2023

ICU admissions

A total of 1 COVID-19 cases were admitted to ICU in the latest epidemiological week³, week 33 2023.

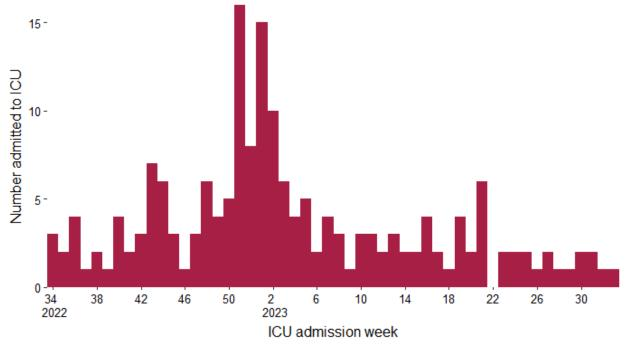


Figure 8: Number of COVID-19 ICU admissions in Ireland by week of ICU admission, between week 34, 2022 and week 33, 2023³

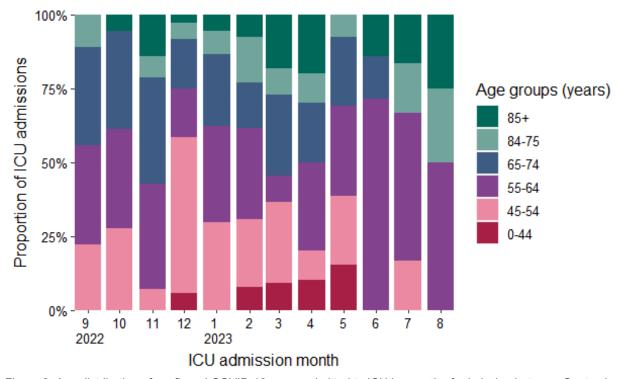


Figure 9: Age distribution of confirmed COVID-19 cases admitted to ICU by month of admission between September, 2022 and August, 2023

³ Please note that most recent weeks may not yet reflect all admissions

Deaths

Please note the below figures and tables include all cases (confirmed, probable and possible) who have died.

A total of 4 cases had a date of death in the latest epidemiological week, 33. The mean and median age of those who died in that week was 83 and 87.5 years respectively.

100 -

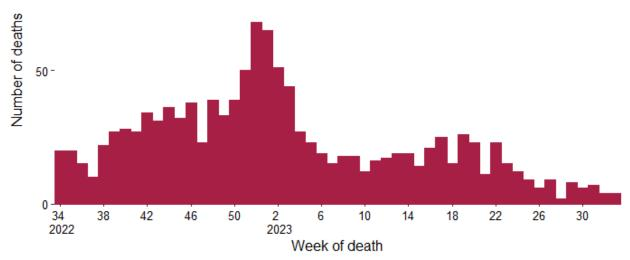


Figure 10: Total number of COVID-19 deaths notified by week of death, cases with a date of notification from week 34, 2022 to 33, 20234. Date of death missing for 0 of the reported deaths

⁴ Please note that most recent weeks may not yet reflect all deaths

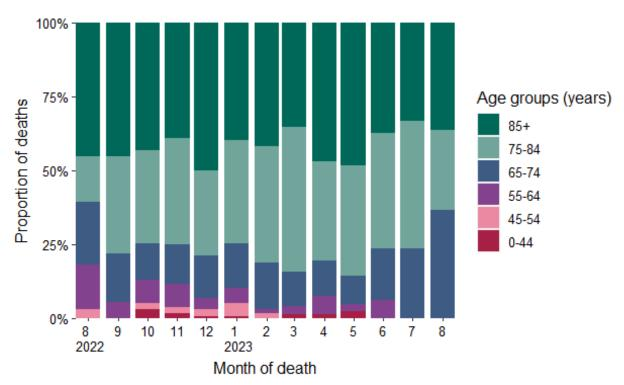


Figure 11: Age distribution of COVID-19 deaths notified on CIDR in Ireland between September, 2022 and August, 2023

Laboratory data of SARS-CoV-2 PCR tests

In week 33, a total of 4,507 SARS-CoV-2 tests were performed, of which 831 (18.4%) were positive.

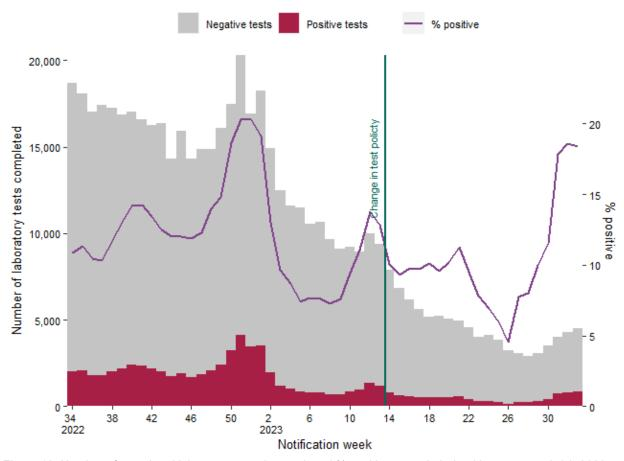


Figure 12: Number of completed laboratory tests by result and % positive tests⁵ in Ireland between week 34, 2022 and week 33, 2023. Data source: Deloitte Ireland LLP⁶ ⁷

⁵ Positive tests refer to all positive specimens and includes duplicates and individuals who were retested.

⁶ Since 28/02/2022 (week 9), PCR testing is only needed for symptomatic people in the community within certain risk groups: those who have not had booster vaccination and are aged 55 years and older; those with a high-risk medical conditions; those who are immunocompromised; those who live in the same household as a person who is immunocompromised; those who provide care or support for person they know to be immunocompromised; those who are pregnant; Healthcare Workers.

⁷ Since 30/03/2023 (week 13, 2023), community test centres closed and PCR testing was only performed based on clinical assessment.

Notes

Technical Notes

Data Source

Data are based on statutory notifications and were extracted from Computerised Infectious Disease Reporting (CIDR) system and the HSE COVID care tracker. Data are provisional and subject to ongoing review, validation and update. As a result, figures in this report may differ from previously published figures. Slide with Laboratory testing for SARS-CoV-2 data provided by Deloitte Ireland LLP

2. Epidemiological date

Epidemiological date is based on the earliest of dates available on the case and taken from date of onset of symptoms, date of diagnosis, laboratory specimen collection date, laboratory received date, laboratory reported date or event creation date/notification date on CIDR. By using this date rather than event creation/ notification date, adjusts for any delays in testing/notification. Further information on epidemiological dates and weeks can be found on the HPSC website.

3. Population data

Population data were taken from Census 2016. Data were aggregated into the following age groups for the analysis: 0-4 years, 5-12 years, 13-18 years, 19-24 years, 25-34 years, 35-44 years, 45-54 years, 55-64 years, 65-74 years, 75-84 years and ≥ 85 years.

Acknowledgements

Sincere thanks are extended to all those who are participating in the collection of data and reporting of data used in these reports. This includes the HSE COVID-19 Contact Management Programme (CMP), staff in ICU units, notifying clinicians, laboratory staff, public health doctors, nurses, surveillance scientists, microbiologists and administrative staff.

Please refer to the Health Protection Surveillance (HPSC) website for

- Epidemiology of COVID-19 in Ireland infohub
- Outbreaks/clusters in Ireland COVID-19 weekly report
- Monthly report on COVID-19 deaths reported in Ireland
- SARS-CoV-2 wastewater surveillance programme weekly reports
- Virus variants in Ireland COVID-19 summary report
- Epidemiology of intensive care admissions in cases of COVID-19 in Ireland